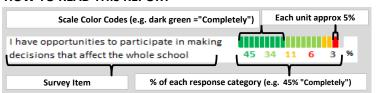
BRIGHTON PARK

MY VOICE, MY SCHOOL Parent/Guardian Survey 2014 Report

HOW TO READ THIS REPORT



MEASURE SCORES

• Scores are calculated by aggregating the response items in that measure, giving more weight to those reponse items that are harder to agree with.

· Because schools are compared to other schools in the district, performance may be labeled "weak" despite having a majority of positive responses to individual items.



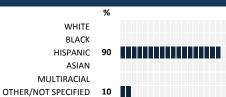
0-19 VERY WEAK

RESPONSE RATE

My School's Response Rate 35%

- Results not reported for schools with a response rate less than 30%
- Results not reported for subgroups of less than 10; however, subgroup responses are included in school's aggregate ("All") results.
- · Response rate estimated by dividing the school's April 2014 enrollment by total number of children parents report having at the school.

SURVEYED PARENT RACE



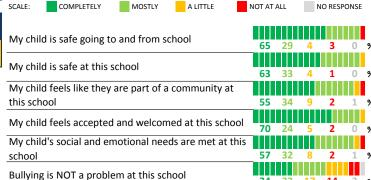
SCHOOL RECOMMENDATION

My School's Average Score

8.5

SCHOOL SAFETY

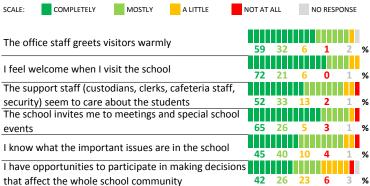
How much do you agree with the following statements about your child's school?



SCHOOL COMMUNITY

IVIV SCHOOL S SCORE 44 NEU RAL	My School's Score	44	NEUTRAL
--------------------------------	-------------------	----	---------

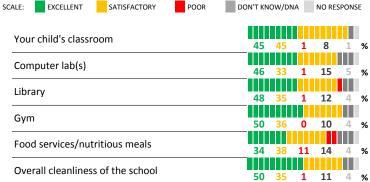
How much do you agree with the following statements about your child's school?



QUALITY OF FACILITIES

My School's Score 50	NEUTRAL
----------------------	---------

How would you rate the quality of the following facilities at your school?



PARENT-TEACHER PARTNERSHIP

My School's Score	41	NEUTRAL
-------------------	----	---------

How much do you agree with the following statements about your child's teacher ?							
SCALE: COMPLETELY MOSTLY A LITTLE N	OT AT	ALL	N	O RESP	ONSE		
The teacher(s) respects me							
	85	12	3	0	1	%	
The teacher(s) does his or her best to help my child							
learn	74	22	4	1	0	%	
The teacher(s) always has my child's best interest in							
mind	75	22	4	0	0	%	
I am comfortable sharing my concerns with this							
teacher(s)	74	17	7	2	0	%	1
My shild can learn a lot from this toochor(s)							
My child can learn a lot from this teacher(s)	75	19	5	0	1	%	
My child will be more successful as an adult because							S
of this teacher(s)	65	31	4	0	1	%	
The teacher(s) let me know what they are working							1
on in class	58	25	8	7	2	%	C
The teacher(s) contacts me personally to discuss my			Ш				_
child (strengths, weaknesses)	50	29	11	9	1	%	_
The teacher(s) provides suggestions for how to							1

ADDITIONAL ITEMS

610317

How much do you agree with the following statements?

SCALE: COMPLETELY MOSTLY A LITTLE	NOT AT ALL	NO RESPONS	Æ
I'm happy with my child's summer learning			
opportunities.	50 41 4	4 3 3	%
feel like grading practices in this school are fair	54 36	8 1 1	
	34 36		%
The children at this school respect the school staff	52 39	7 1 1	%

Network - Network 8



support my child in school

Office of Accountability

School ID -

November 2014